

Flow sight glass PN 10 to 40 - DIN 3237

Type 550

With flange connections according to DIN 1092-1



APPLICATION:

For observation of filling and flow in pipelines. This sight glass allows reliable monitoring of the function and performance of individual equipment as well as entire installations.

Type 550 flow sight glasses are suitable for mounting on flanges according to DIN EN 1092-1. The sight glasses are supplied pre-assembled and ready for installation.

| Operating conditions: | | | | |
|---|---------------------|-----|--|--|
| Temperature: (depending on glass and gasket) | 150 °C 280 °C | | | |
| Pressure: | ≤ 10 / 16 / 25 / 40 | Bar | | |

| Materials: | | | | |
|------------------------------|---|--|--|--|
| Body: | GG25; GS-C 25; 1.4408 | | | |
| Glass: | Borosilicate glass DIN 7080 Soda lime glass DIN 8902 | | | |
| Gasket: | PTFE; FKM; NBR; C4400; Silicone; EPDM; Graphite | | | |
| Screws: | A4-70 | | | |
| Special materials on request | | | | |

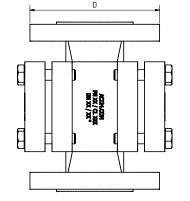
INSTALLATION NOTE:

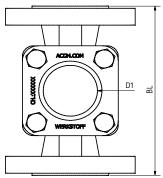
Gaskets suitable for the sealing surfaces should be used. The screw material should be equivalent to or higher than those of the sight glass body. Always use screws that match the hole pattern. If possible, the screw thread and the screw head should be lubricated.

According to DIN 3237 with flange connections according to DIN 1092-1 (ΔP≤ 10 / 16 / 25 / 40 bar)

DESIGN:

DN15 - 50 Square flange version (see illustration) DN65 - 200 Round flange version





| DN | 15 | 20 | 25 | 32 | 40 | 50 | 65 | 80 | 100 | 125¹ | 150¹ | 200¹ |
|-----------------------|-----------------------------|-----|-----|-----|-----|-----|-----|-----|-----|------|------|------|
| D (PN16) | 95 | 105 | 115 | 140 | 150 | 165 | 185 | 200 | 220 | 250 | 285 | 340 |
| D (PN25) | similar to PN16 235 270 300 | | | | | | | | 360 | | | |
| D (PN40)1 | similar to PN25 | | | | | | | | | 375 | | |
| BL | 130 | 150 | 160 | 180 | 200 | 230 | 290 | 310 | 350 | 400 | 480 | 600 |
| D1 | 32 | 32 | 48 | 48 | 65 | 80 | 80 | 100 | 125 | 150 | 175 | 175 |
| ¹ similar to DIN 3237 | | | | | | | | | | | | |



Flow sight glass PN 10 to 40 - DIN 3237

Type **550**

With flange connections according to DIN 1092-1

VARIANTS:

ROTOR PLASTIC (120°C) OR PTFE (260°C):

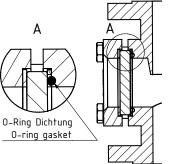
A liquid flow is indicated through rotation of the rotor. As a result, flow control is much easier and quicker to detect.



VACUUM VERSION WITH O-RING:

In the case of vacuum, there is a risk whereby the gasket can be pulled inwards and the external medium can enter the valve. For medium vacuum, a PTFE seal should be used, for higher vacuum, an O-ring seal made of Viton is required.





FLAP MADE OF 1.4571:

A liquid flow is indicated by opening and moving the flap. In this way it is easier and quicker to check the flow rate.



DOUBLE GLAZING:

Double glazing ensures additional safety in the case of damage to the inner glass. The additional glass prevents distribution of medium and possible glass splinters in case of damage or even destruction of the inner glass.





Flow sight glass PN 10 to 40 - DIN 3237

Type **550**

With flange connections according to DIN 1092-1

PRODUCTCODE:

| Group | TYPE | DN | PN | Body* | Glass | Gasket | Variant |
|-------|------|-------------|-------|------------|------------------------------|-------------|---------------------|
| 11 | 550 | 1: 15 | 1: 10 | 1: GG25 | 1: Borosilicate glass (Boro) | 1: PTFE | 0: Standard variant |
| | | 2: 20 | 2: 16 | 2: GS-C25 | DIN 7080 | 2: FKM | 1: Rotor PTFE |
| | | 3: 25 | 3: 25 | 3: 1.4408 | 2: Soda lime glass (NKG) | 3: NBR | (260°C) |
| | | 4: 32 | 4: 40 | 8: Special | DIN 8902 | 4: C4400 | 2: Rotor plastic |
| | | 5: 40 | | | 3: Quartz-glas | 5: Silicone | (120°C) |
| | | 6: 50 | | | 4: META®-Glas | 6: EPDM | 3: Flap 1.4571 |
| | | 7: 65 | | | 8: Special | 7: Graphite | 4: Vacuum version |
| | | 8: 80 | | | | 8: Special | 5: Double glazing |
| | | 9: 100 | | | | | G: Mica |
| | | 10: 125 | | | | | |
| | | 11: 150 | | | | | Assigned by ACI if |
| | | 12: 200 | | | | | required |
| | | 13: Special | | | | | |

INFO: Unless otherwise stated, the factory standard highlighted is supplied.

SPECIAL DESIGNS/OPTIONS:

- a) Rotor made of PTFE or plastic
- b) Flap made of 1.4571
- c) Vacuum version with O-ring
- d) double glazing
- e) LED or halogen lights, ATEX-certified, EX certified
- f) Other options on request

EXAMPLE:

11-550-10-1-3-1-7-1 equals the product code:

ACI Type 550 DN 125 PN 10

body 1.4408 borosilicate glass gasket graphite with PTFE rotor

ATTENTION!

The pressure-temperature limits according to DIN EN 1092-1 apply!

Our tool of the same name is available on our website for this purpose. (www.ACI24.com, in the category Service, Tools)



RECOMMENDATION:

For aggressive media or steam, mica discs should be used to protect the glass.

^{*} Cover flanges made of body material or according to quotation / order confirmation